ΑΕΡΟΠΑΓΙΔΕΣ ΠΛΩΤΗΡΟΣ



ISO 9001

spirax sarco

TI-P148-12

ST Issue 6

CA14 SG Iron



Air and Gas Trap 1/2" and 3/4" (Screwed) CHRYSSAFIDIS

Description

The CA14 is a range of float type automatic liquid drainers for air and gas systems. The body and cover are of SG iron and the complete unit is readily maintainable.

The standard version with a Viton valve cone is designated CA14.

A stainless steel valve cone version is designated CA14S.

The product fully complies with the requirements of the European Pressure Equipment Directive 97/23/EC.

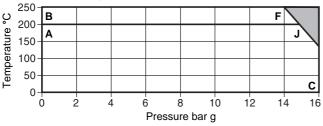
Certification

The product is available with material certification to EN 10204 2.2 Note: All certification/inspection requirements must be stated at the time of order placement.

Sizes and pipe connections

1/2" and 3/4" screwed BSP or NPT.

Pressure/temperature limits

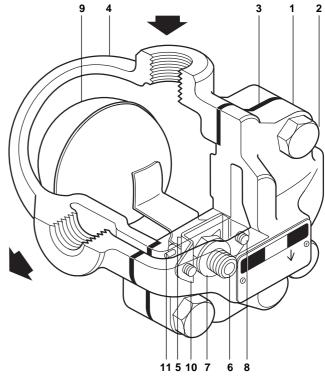


The product must not be used in this region.

A-J-C CA14 screwed BSP or NPT.

B-F-C CA14S screwed BSP or NPT.

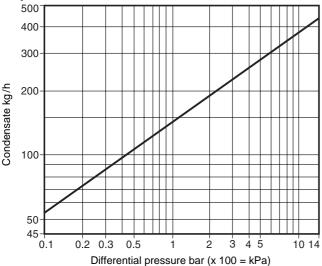
Body de	sign conditions						P	N16
PMA	Maximum allowable pressure @ 120°C 16 bar g							
TMA	Maximum allowable temperature 250°C							0°C
Minimur	n allowable temper	ature						0°C
PMO	Maximum operating pressure						16 b	ar g
ТМО	Maximum		CA	14	200	°C @	14.7 b	ar g
	operating temperature:			148	250	°C @	13.9 b	ar g
Minimur	n operating temper	ature						0°C
ΔΡΜΧ	APMX Maximum differential pressure bar, depending on the specific gravity of the liquid being drained:							
	Specific gravity	1.0	0.9	(0.8	0.7	Min.	0.6
	ΔPMX bar	14.0	14.0	1-	4.0	9.0	5.	0
ΔΡΜΝ	Minimum differential pressure 0.1 bar							
Designe	ed for a maximum	cold hy	/draulic	test	pres	sure c	of 24 b	ar g



Material

Part		Material			
Body		SG iron	DIN 1693 GGG 40		
Cover bolt		Steel	BS 3692 Gr. 8.8		
Cover gasket		Reinforced exfoliated graphite			
Cover		SG iron	DIN 1693 GGG 40		
Main valve cone	CA14	Synthetic rubber	Viton		
	CA14S	Stainless steel	AISI 440B		
Main valve seat		Stainless steel	BS 970 431 S29		
Main valve seat gasket		Stainless steel	BS 1449 304 S11		
Main valve assembly screws		Stainless steel	BS 6105 CI A270		
Ball float and lever		Stainless steel	BS 1449 304 S16		
Pivot frame		Stainless steel	BS 1449 304 S16		
Pivot pin		Stainless steel			
	Body Cover bolt Cover gaske Cover Main valve cone Main valve s Main valve s Main valve s Ball float and Pivot frame	Body Cover bolt Cover gasket Cover Main valve cone Main valve seat Main valve seat gasket Main valve assembly screws Ball float and lever Pivot frame	Body SG iron Cover bolt Steel Cover gasket Reinforced exfolia Cover SG iron Main valve CA14 Synthetic rubber cone CA14S Stainless steel Main valve seat Stainless steel Main valve seat gasket Stainless steel Main valve assembly screws Stainless steel Ball float and lever Stainless steel Pivot frame Stainless steel		

Capacities



Safety information, Installation and Maintenance

For full details see the Installation and Maintanence Instructions (IM-P144-02) supplied with the product.

Installation note:

The CA14 must be installed with the direction of flow as indicated on the body, and with the float arm in a horizontal plain so that it rises and falls vertically.

Disposal

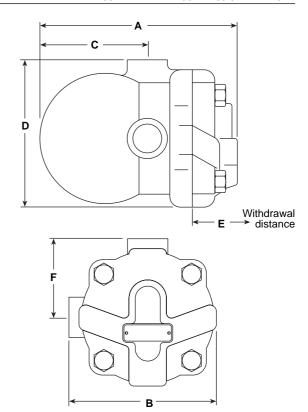
If a product which contains a Viton component has been subjected to a temperature approaching 315°C or higher, then it may have decomposed and formed hydrofluoric acid. Avoid skin contact and inhalation of any fumes as the acid will cause deep skin burns and damage to the respiratory system. Viton must be disposed of in a recognised manner as stated in the Installation and Maintenance Instructions. No other ecological hazard is anticipated with the disposal of this product providing due care is taken.

How to order

Example: 1 off Spirax Sarco ½" CA14 having screwed BSP connections with SG iron body and cover.

Dimensions (approximate) in mm and kg

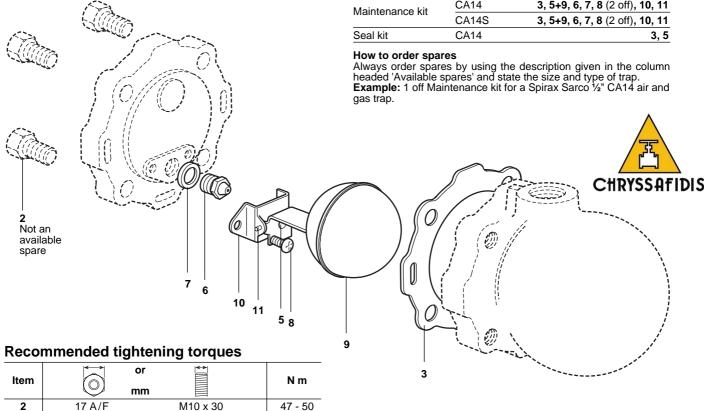
Size	Α	В	С	D	Е	F	Weight
1/2"	147	114	80	114	105	60.5	2.5
3/4"	147	114	80	114	105	60.5	2.5



Spare partsThe spare parts available are shown in heavy outline. Parts drawn in broken lines are not supplied as spares.

Available spares

Maintenance kit	CA14	3, 5+9, 6, 7, 8 (2 off), 10, 11
	CA14S	3 , 5+9 , 6 , 7 , 8 (2 off), 10 , 11
Seal kit	CA14	3, 5



spirax sarco

17 A/F

Pozidrive

6

8

50 - 55

2.5 - 3.0

M4 x 6